



EASTFIELD RESOURCES

TSX-V: ETF OTC: ETFLF September 2023



Cautionary Statement

Eastfield Resources Ltd. has taken all reasonable care in producing and publishing information contained in this presentation. Material may still contain technical or other inaccuracies, omissions, or typographical errors, for which Eastfield Resources assumes no responsibility. Eastfield Resources does not warrant or make any representations regarding the use, validity, accuracy, completeness or reliability of any claims, statements or information on this site. Under no circumstances, including, but not limited to, negligence, shall Eastfield Resources be liable for any direct, indirect, special, incidental, consequential, or other damages, including but not limited to, loss of programs, loss of data, loss of use of computer of other systems, or loss of profits, whether or not advised of the possibility of damage, arising from your use, or inability to use, the material on this site. The information is not a substitute for independent professional advice before making any investment decisions. Furthermore, you may not modify or reproduce in any form, electronic or otherwise, any information on this site, except for personal use unless you have obtained our express permission.

This presentation may contain forward-looking statements, including but not limited to comments regarding predictions and projections. Forward-looking statements address future events and conditions and therefore involve inherent risks and uncertainties. Actual results may differ materially from those currently anticipated in such statements.

This presentation has been reviewed and approved by Mr. J.W. Morton, P. Geo., who is the Qualified Person within the context of NI 43-101 and takes responsibility for it.

EASTFIELD RESOURCES - Overview

EASTFIEI RESOURCES LT

- Eastfield Resources Ltd.- a Canadian public resource company that has traded on the TSX Venture exchange since 1987.
- Since inception, our projects have resulted in 5 spinouts and numerous joint ventures in it's various spinouts with partners including Goldfields, Teck, Freeport McMorran and other major and junior resource companies.
- Five mineral exploration projects in British Columbia include Gold, Copper, Cobalt, Silver, Molybdenum and Platinum Group Metals
- Eastfield options properties out to partners to explore. This strategy reduces risk, increases leverage and minimizes share dilution.
- Currently, 3 of the projects are under option to partners who may earn from 60 – 80 %



EASTFIELD RESOURCES

Capital Structure: Financial Statements May 31, 2023

Shares Issued:	55,561,585
Options:	3,820,000
Warrants:	3,666,666
Fully Diluted Shares:	63.048.251

Cash & Equivalents: \$104,000 Investments: \$1,055,250

Directors/Officers:

James W. (Bill) Morton, M.Sc, P.Geo President, CEO and Director Glen Garratt, B.Sc. P.Geo., VP Exploration and Director David Douglas, CPA, CA, CFO



EASTFIELD RESOURCES

Eastfield holds investments in the following companies

Shares

Investments

Alpha Copper Corp.	313,530
Cariboo Rose Resources Ltd.	208,000
GK Resources	330,000
Northwest Copper Corp.	186,289
Vizsla Copper Corp	3,610,225
West Oak Gold Corp.	450,000



Why British Columbia?

- Long history of mineral exploration & mining
- 2021 mineral exploration in BC \$265 million
- BC is Canada's leading producer of copper.
- Local Expertise and skilled workforce.
- Low political risk and mining friendly jurisdiction. Ranked AAA in 2019 – (Mining Journal)
- Excellent road, rail and power infrastructure.
- Supportive indigenous communities BC government has entered agreements that provide Indigenous nations with shared benefits
- Low-cost, green hydro electric supply



PROPERTIES



Watson Lake

Indata B.C.

Cu · Au



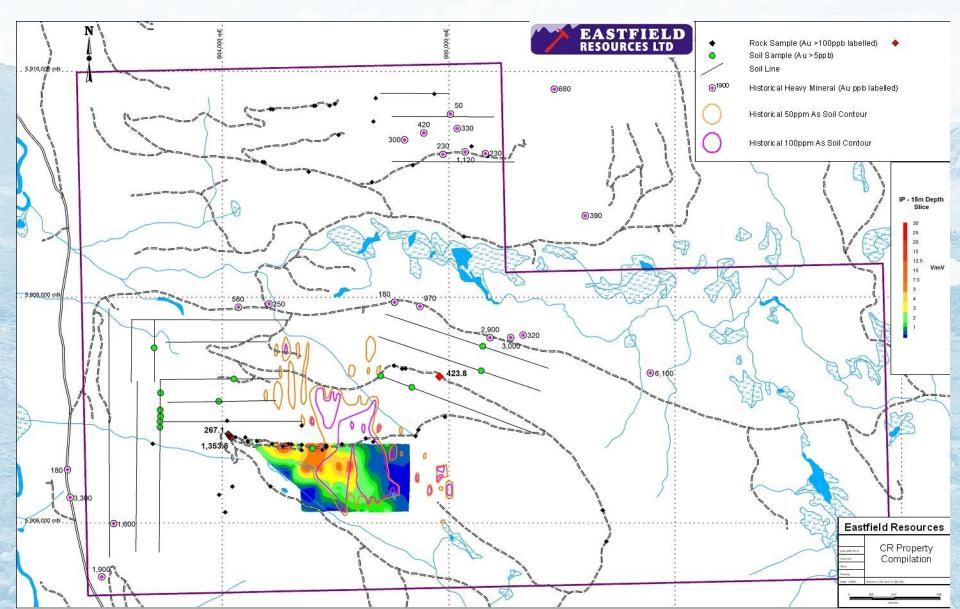
CR - Overview

Drilling planned for Spring/Summer 2023

- Staked by Eastfield Resources Ltd. after a data search of the Wells-Barkerville area.
- 927 hectares 20km north of historic gold mining towns of Barkerville and Wells
- 200 M X 800 M IP chargeability coincident with arsenic anomaly.
- Extensive regional gold values in heavy mineral sampling
- Several occurrences of quartz & iron carbonate alteration with up to 1.35 g/t Au.



CR – Gold Geochemistry





INDATA – Property Overview

- Copper Gold Molybdenum Project 130 kilometres northwest of Fort St. James, British Columbia.
- Lode gold and porphyry copper mineralization
- 2022 Molybdenum discovery
- Under option to Alpha Copper who can earn 60% interest by completing \$2 million in exploration.

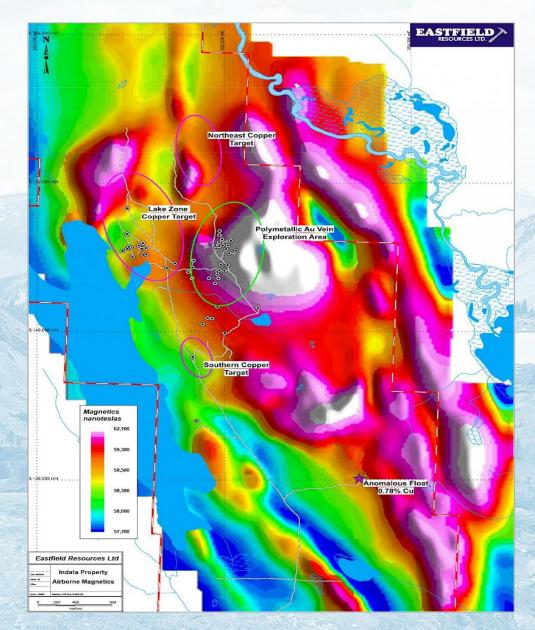
2,100M drilled in 2022

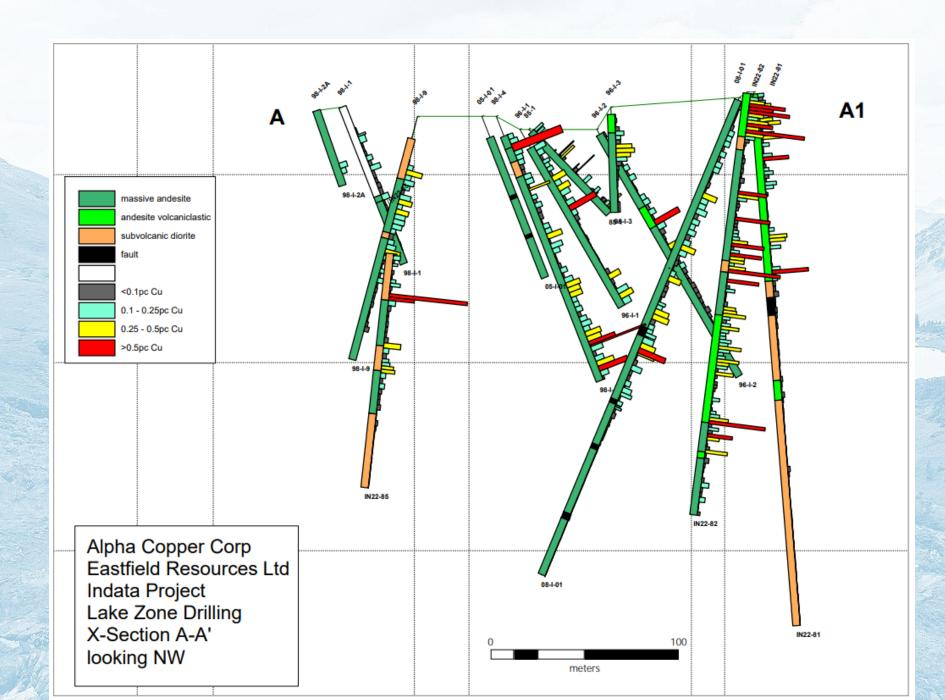


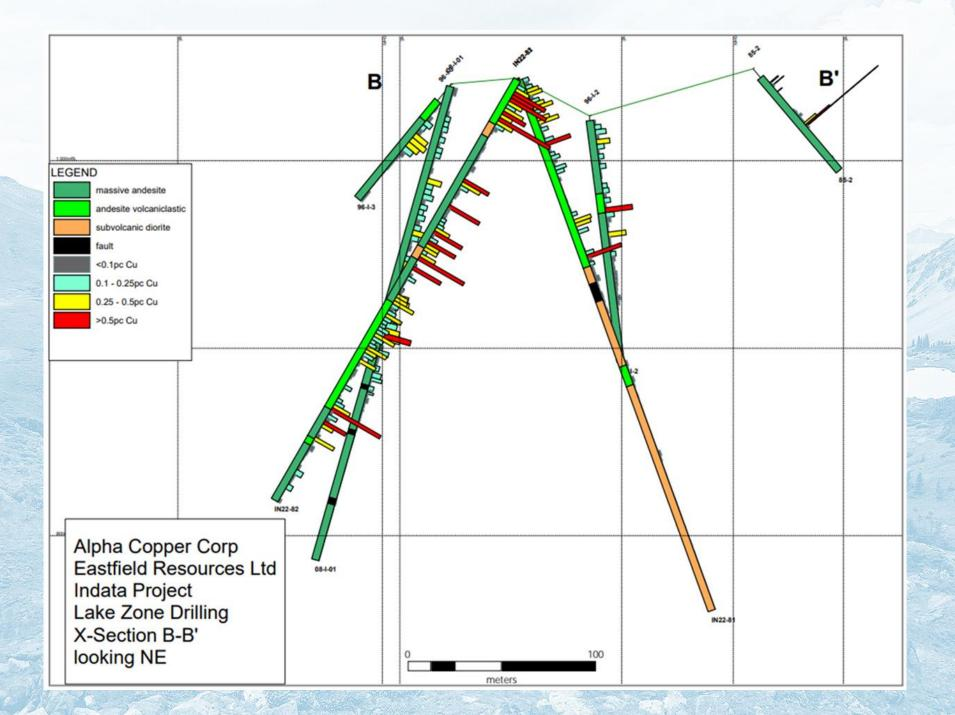


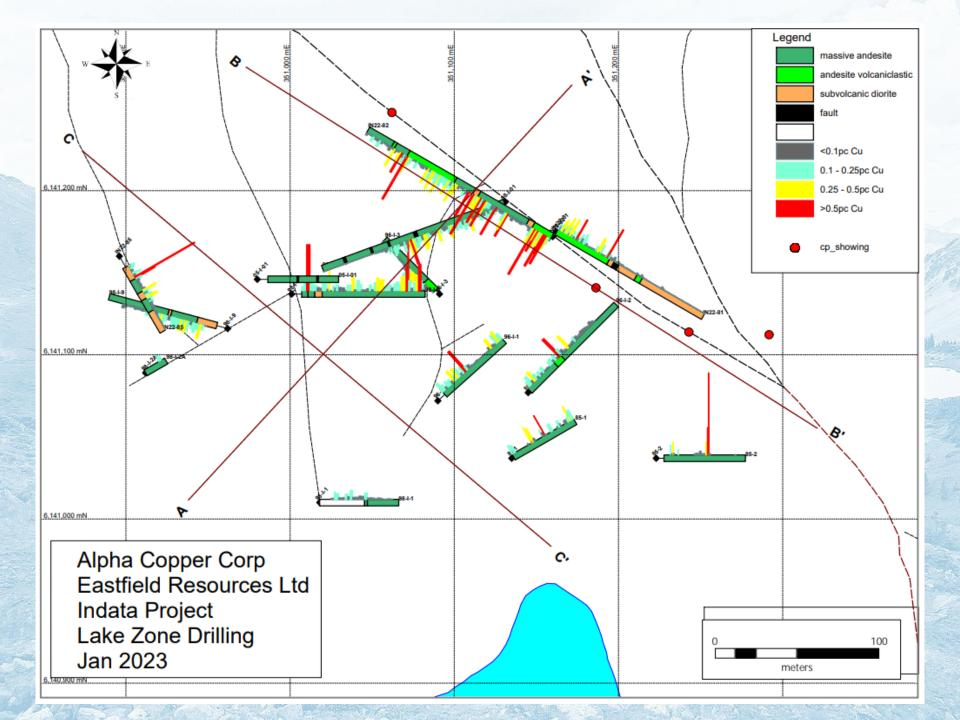
INDATA

- Adjacent to Pinchi fault.
- Two types of mineralization:
 - Gold-Silver Mesothermal veins.
 - Porphyry style copper hosted in mafic volcanic rocks and granodiorite intrusions.
- 2022 drill highlights include:
 - Hole 22-82 intersected 170m grading .23% Cu including 26m grading .47% Cu.
 - New "Area 74" Molybdenum discovery - 30m of .10% Mo including 7.5m of .32% Mo



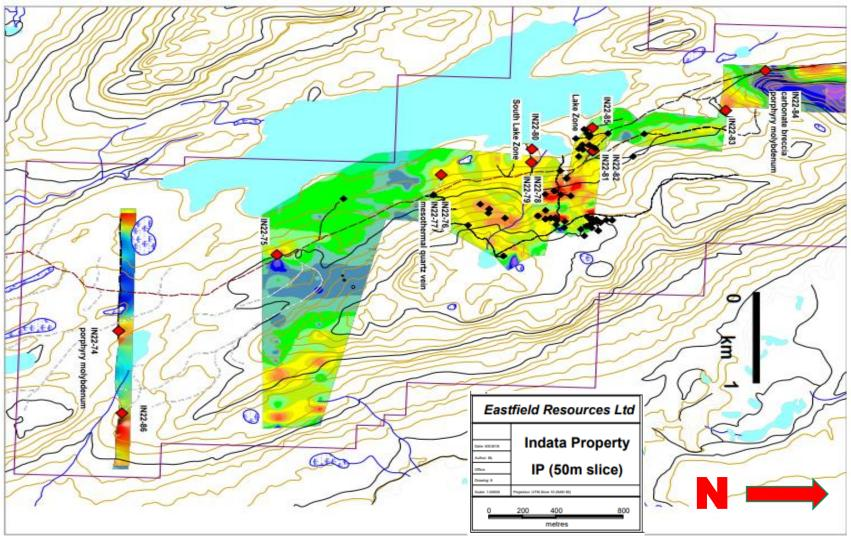








INDATA





IRON LAKE

- Copper-Nickel-Gold-Platinum-Palladium-Cobalt
- Drilling underway for 2023 program. 23 holes completed in 2022
- Permitting underway for 75 drill holes
- Iron Lake ultramafic complex with massive sulphide and disseminated mineralization carrying Platinum, Palladium, Copper and Gold values.
- Located in central BC, 45 km northeast of 100 Mile House.
- Tech-X, a private company has funded extensive exploration since early 2021, including airborne and ground geophysical surveys, geological mapping, trenching, and drilling. Tech_X may earn up to 80% interest by completing expenditures of \$12,000,000 and making payments of \$1,000,000 over 7 years.

TSX-V: ETF



IRON LAKE Conceptual Model

Stage I

Early formation of lopolith formed by multiple injections of predominantly ultramafic magma into expanding chamber semiconformable with the enclosing Nicola volcanics.

Mainly pyroxenite; local diorite, pegmatite, gabbro; minor dunite peridotite.

Nicola Group



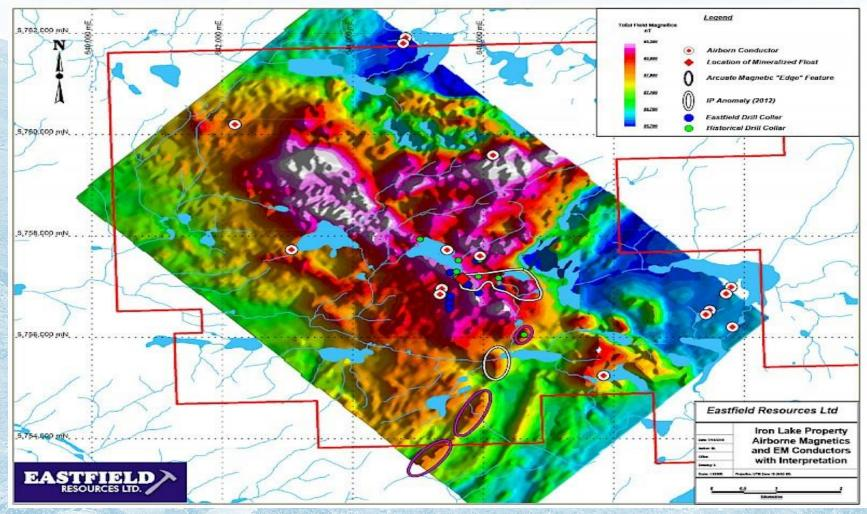
Magmatic Cu-Ni-Co-Pt-Pd-Au sulphide mineralization (disseminated to massive); potentially stacked above feeder vent(s). Irregular semi-conformable zenes of discominated Pt Pd

zones of disseminated Pt-Pd mineralization commonly associated with magnetite-rich zones TECH-X RESOURCES INC.

Iron Lake Complex Conceptual Model Stage I Clinton Mining Division, B.C. N.T.S. 92P/15 NOT TO SCALE Drawn By: G. Belik DATE: Jan 18, 2022 Approved By: J.M. Dawson, Fig: IL2022-1



IRON LAKE



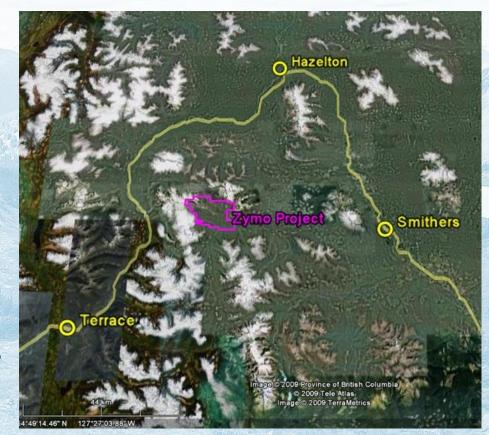
TSX-V: ETF



ZYMO



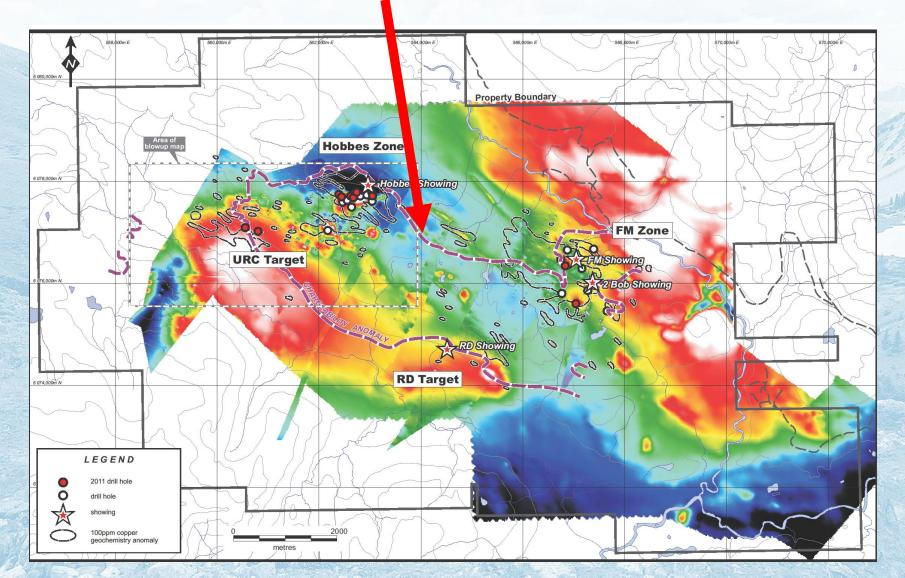
- 8km by 2km IP anomaly indicates a large porphyry system hosting several mineralized centers.
- Mineralization consists of copper-gold porphyry and porphyry related bulk tonnage high sulphidation gold-silver-zinc occurrences.



TSX-V: ETF

EASTFIELD RESOURCES LTD ZYMO PROPERTY — Copper Gold Porphyry

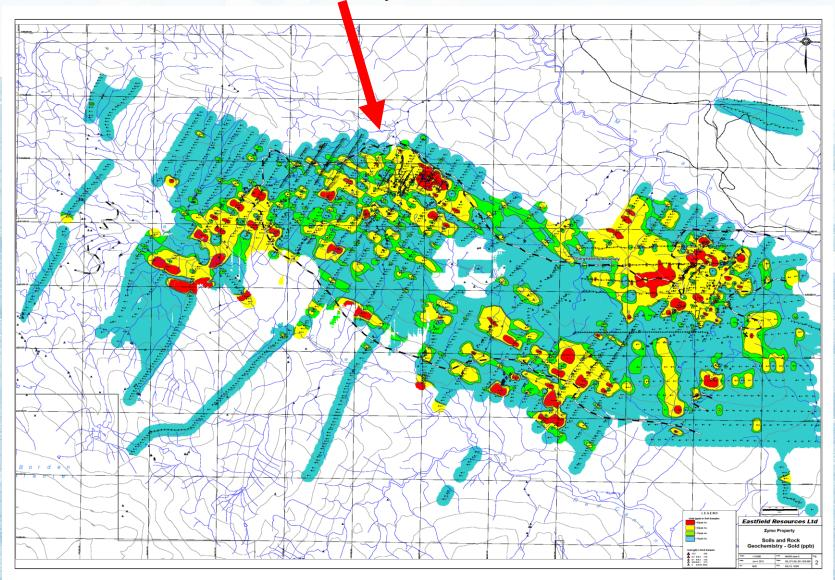
8km x 2km IP anomaly outlines the intrusive area



ZYMO – Gold in Soils

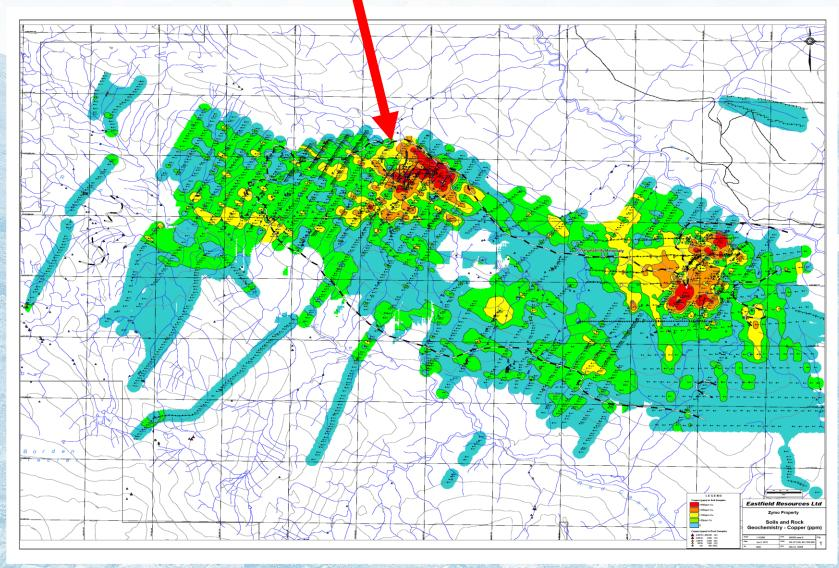
EASTFIELD RESOURCES LTD

8km x 2km IP anomaly outlines the intrusive area





ZYMO – Copper in Soils 8km x 2km IP anomaly outlines the intrusive area

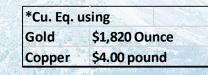




ZYMO – Previous Drill Intercepts

Hole	From (m)	To (m)	Interval (m)	Au (g/t)	Cu (%)	Cu eq. (%)*	
HOBBES ZONE							
ZY08-07	113.00	182.00	69.00	0.22	0.33	0.48	
ZY08-08	51.00	111.00	60.00	0.26	0.40	0.57	
ZY08-09	3.00	256.00	253.00	0.23	0.32	0.47	
incl.	15.00	87.00	72.00	0.55	0.72	1.10	
ZY08-10	3.00	198.00	195.00	0.19	0.29	0.42	
incl.	18.00	75.00	57.00	0.32	0.43	0.64	
ZY08-11	6.00	153.00	147.00	0.10	0.16	0.23	
ZY08-13	252.00	381.00	129.00	0.12	0.20	0.28	
ZY08-14	3.00	276.00	273.00	0.15	0.23	0.33	
incl.	21.00	93.00	72.00	0.29	0.41	0.60	
ZY08-15	30.00	441.00	411.00	0.11	0.21	0.28	
incl.	87.00	153.00	66.00	0.20	0.33	0.46	
ZY08-16	30.00	369.00	339.00	0.13	0.23	0.32	
incl.	201.00	279.00	78.00	0.26	0.41	0.58	
ZY11-20	3.00	174.00	171.00	0.24	0.29	0.45	
incl.	3.00	129.00	126.00	0.28	0.34	0.53	
ZY11-21	3.00	165.00	162.00	0.15	0.18	0.28	
ZY11-22	11.00	47.00	36.00	0.34	0.43	0.66	
ZY11-23	6.00	315.00	309.00	0.13	0.21	0.30	
incl.	6.00	201.00	195.00	0.18	0.29	0.41	
ZY11-26	180.00	255.00	75.00	0.20	0.29	0.42	
ZY11-27	33.00	156.00	123.00	0.15	0.21	0.31	
and	183.00	255.00	72.00	0.11	0.19	0.26	
ZY11-28	123.00	228.00	105.00	0.14	0.20	0.29	
incl.	150.00	180.00	30.00	0.19	0.30	0.43	
ZY12-32	6.30	180.00	173.70	0.20	0.26	0.39	
ZY12-34	219.00	306.00	87.00	0.08	0.15	0.20	

Hole	From (m)	To (m)	Interval (m)	Au (g/t)	Cu (%)	Cu eq. (%)*
FM ZONE						
ZY11-18	15.00	159.00	144.00	0.15	0.22	0.32
incl.	15.00	93.00	78.00	0.20	0.26	0.39
ZY11-19	3.00	356.50	353.50	0.08	0.11	0.16
ZY12-29	114.00	258.00	144.00	0.08	0.16	0.21
2112 25		200.00	111.00	0.00	0.10	0.21







EASTFIELD RESOURCES LTD

Suite 110- 325 Howe St. Vancouver, BC, V6C 1Z7, Canada

604-681-7913 Toll Free: 1-888-656-6611

Email: info@eastfieldgroup.com

TSX-V: ETF

OTC: ETFLF